Creating your Emory International SOS account

STEP 1: Visit internationalsos.com



STEP 2: Get Started*

- Enter your Emory email
- Create your account with password, etc.



Explore the International SOS Portal

- *More information on how to create your Emory International SOS account on the following pages
- *If you have the International SOS App set up on your phone, use those credentials to log into the International SOS portal

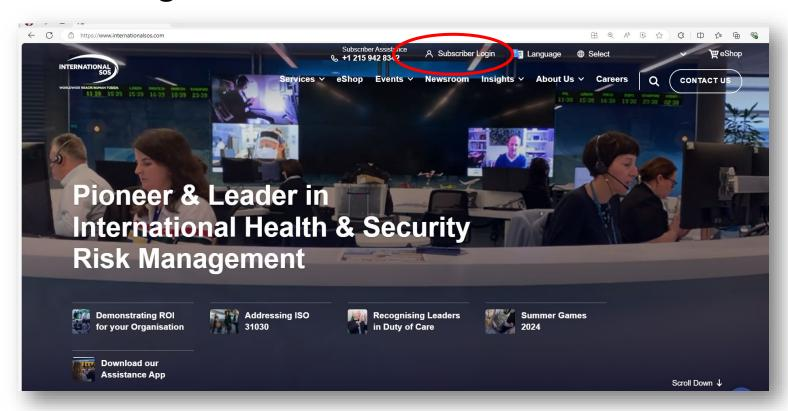
The International SOS Portal has helpful features to support your Emory-sponsored international travel, including:

- "My Trips" to register your flight, hotel, etc. with International SOS
- "Sign up for email alerts" to stay informed about your destination
- "Emergency Record" to ensure International SOS has your vital information
- "<u>Travel Advisor</u>" to brief you on your destination



Step 1

- Visit internationalsos.com
- Go to "Subscriber Login"

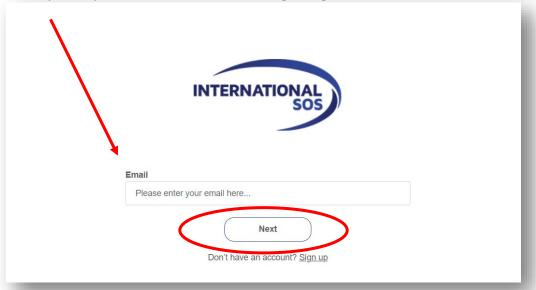


Step 2

Click "Get Started"



 If you already have account credentials (e.g., login credentials for the ISOS app), enter your account email and click "Next". You will be prompted for your password to finish signing in.

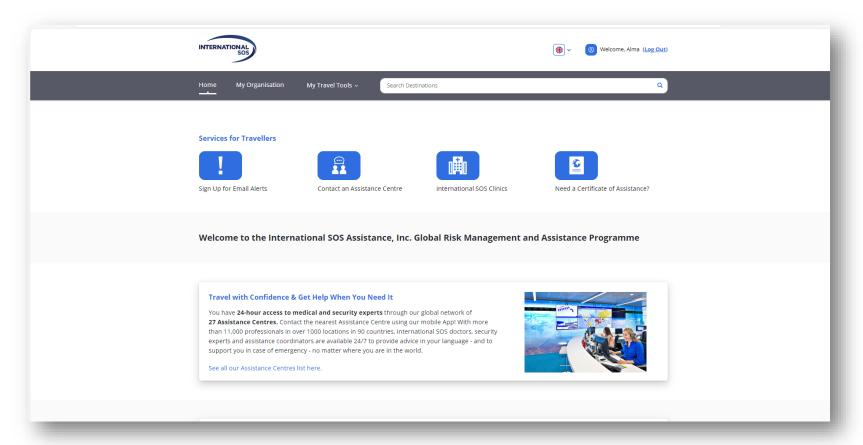


- If you are creating your account, enter your Emory email address and click "Sign up", shown circled in the graphic.
- → Please note, you must use your **Emory University** email to create your account. See more detail here.



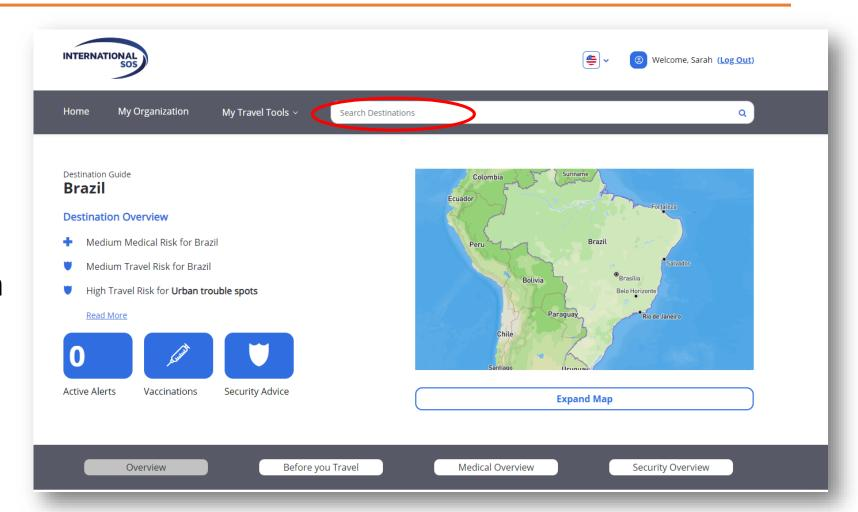
Explore the International SOS Portal

After logging in/creating your account, you will see the portal home screen



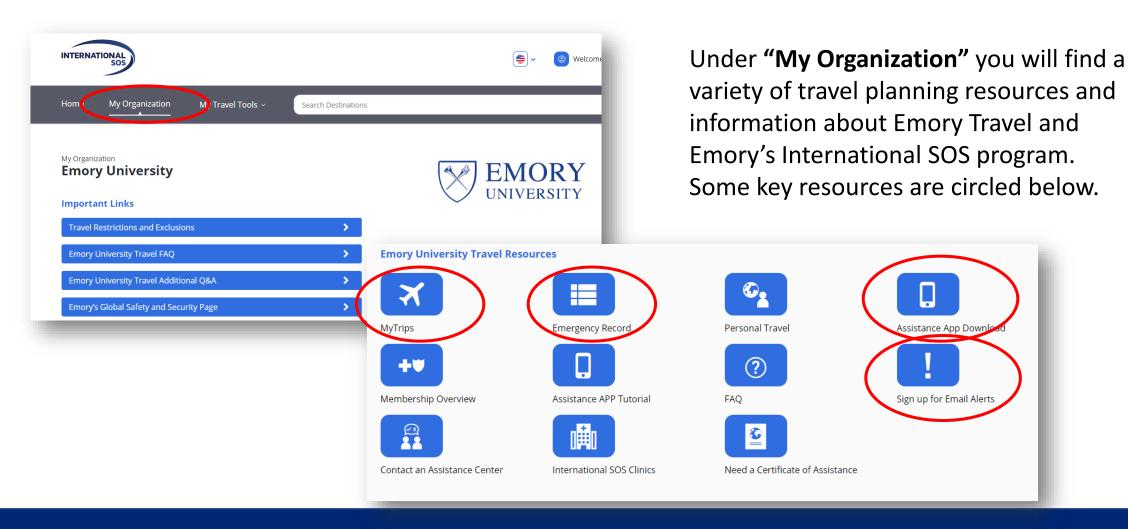
Search Destinations

Use the "search destinations" function review to medical and security information about your destination



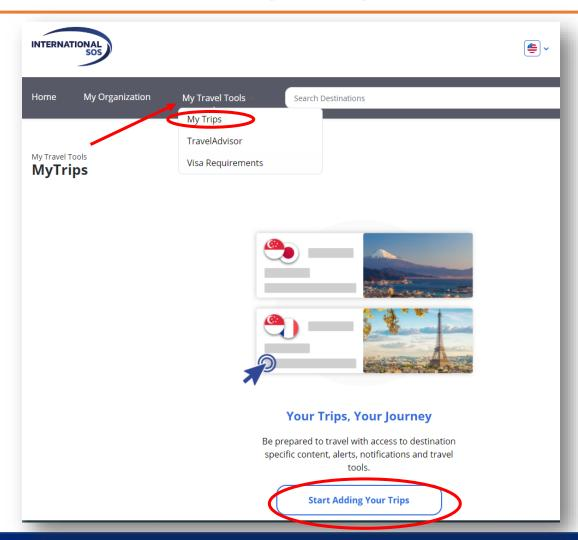


Resources for Emory travelers



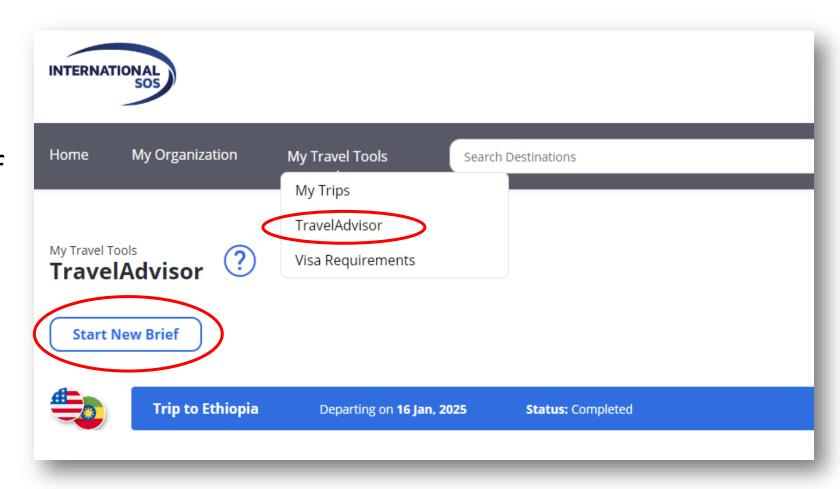
My Travel Tools: My Trips

Under the dropdown menu "My Travel Tools" you will find "My Trips". Click here to register travel with International SOS.



My Travel Tools: Travel Advisor

Click on "Travel
Advisor" for a
curated overview of
your destination.

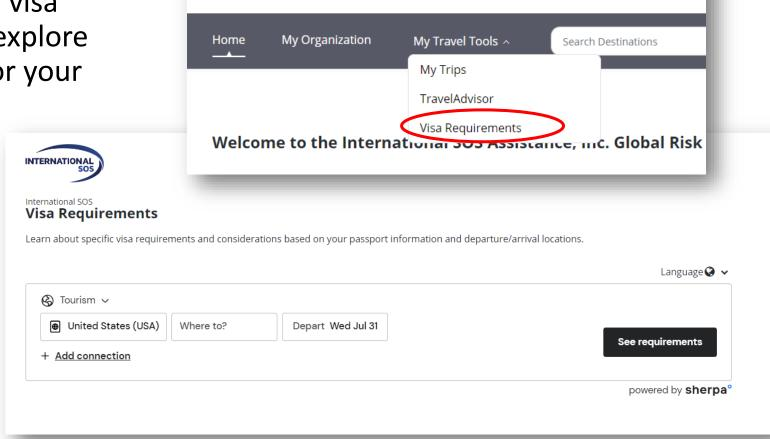




My Travel Tools: Visa Requirements


Click on "Visa Requirements," powered by the Sherpa visa information platform, to explore the visa considerations for your destination.

to conduct additional
research to ensure a
complete understanding of
the visa requirements for
their specific travel. Consult
visa agencies and local
partners as needed.





Emergency Record



Emergency Record allows you to store and access vital health, contact, and vaccination information as well as store important documents and images on a secure site maintained by International SOS.

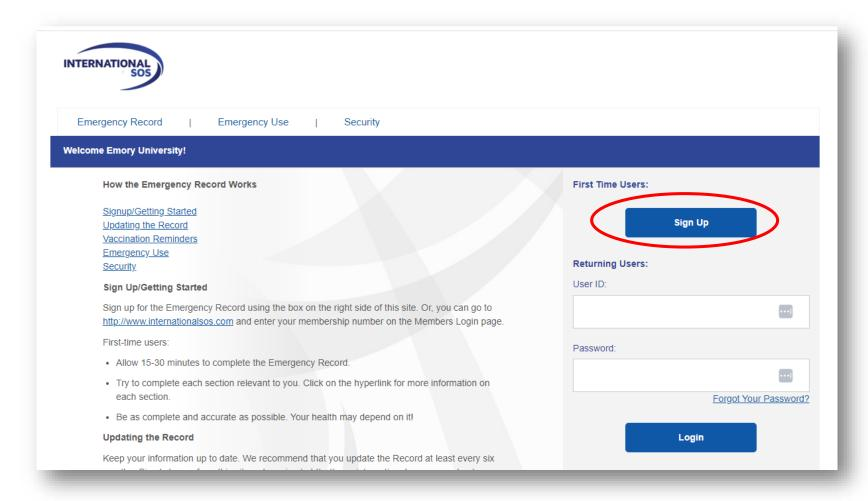
Adding important documents and information to Emergency Record makes them available to International SOS so they can better support travelers in an emergency.

Emergency Record, cont.

For information security, you will need to create a separate login for Emergency Record.

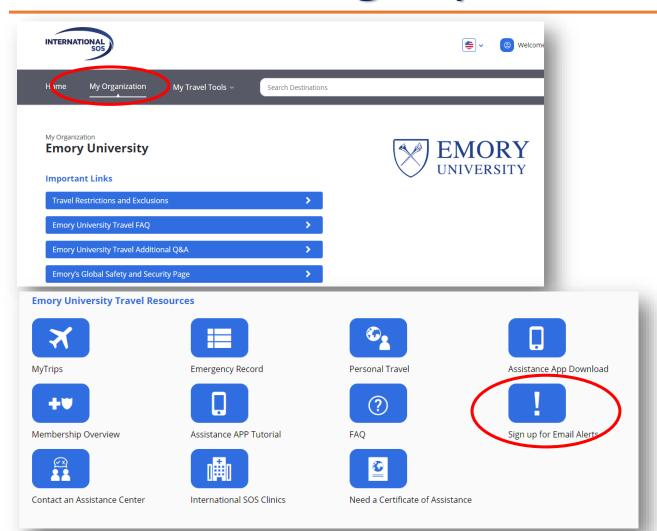
If you have created an Emergency Record profile in the past, use those credentials to login under "Returning Users".

Otherwise, click "sign up" and follow the prompts to create your Emergency Record)





Sign up for Email Alerts



Travelers are encouraged to <u>sign up</u> <u>for medical and security email alerts</u> for their travel destinations.

Users can also sign up for alerts in areas where they work frequently, have students traveling, etc., as this information can be useful for research and program planning.

Sign up for Email Alerts, cont.

My Alerts Logon							
Email alerts							
You can choose to receive a number of email alerts to keep you up to date with the latest developments at the world.		All My Alerts Real time country updates You are logged in as					
How do I register	Login for existing users	To update your name or email address, go to settings and make your changes there. Please ensure that you are viewing the page in the same language that you wish to receive your emails alerts in.					
If you have not registered to receive email alerts before, then enter your name and email address to register. Name: Email address: Register	If you have already registered to receive email alerts, enter your email address in the form below and click Login. Email address:						
		Real time country updates Other updates Scheduled summaries Settings RSS feed Logout This service emails you country specific Medical and Travel security updates as they happen.				Summary You have chosen to receive:	
		Country Picker Please set your alert delivery options: When updates are published to one of my subscribed countries below				1	Daily Digest sent at 00:00 Weekly Update
If you have not signed up for Email Alerts previously, add your name and email address, and click "Register" under "How do I register." If you have signed up previously, add you email and click "Login" under "Login for existing users."		Enter country name Chile Chile Colombia Comoros Congo Congo (DRC)		Medical Argentina Bolivia Brazil China Colombia Congo (DRC) Cuba	Argentina Bolivia Brazil China Colombia Congo (DRC) Cuba	3 22 Save Ch	opuatos
Once you register/sign in, you can select (or deselect) countries for reporting.		Cook Islands Costa Rica Côte d'Ivoire Croatia	·	Ethiopia Haiti Iraq Israel Japan	Ethiopia Haiti Iraq Israel Japan		

Contacting and Accessing International SOS

View the Website

- Emory International <u>SOS Web Portal</u>
 - Membership Card (pdf <u>here</u>)


Contact by phone

- Contact International SOS 24/7/365 by phone:
 - +1 215-942-8478 or +1-215-942-8226
 - Membership # 11BYSG000003
 - International numbers <u>here</u>

Contact ISOS through the app

Download from <u>website</u> or use the QR codes

International SOS Card



Download the International SOS App

Apple Users:



Android Users:





Thank You!

Learn more about Emory's International SOS program here:

https://global.emory.edu/services/travel/isos.html

For any questions, please contact the Global Safety and Security team in Emory Global Engagement

https://global.emory.edu/services/travel/health-safety.html

